



XE-PTR



Automated

Industrial AFM for

Metrology of Read/Write Heads

The Park Systems' XE-PTR is a fully automatic industrial in-line AFM solution for, but not limited to, automatic Pole Tip Recession measurements on Rowbar-level, individual Slider-level, and HGA-level sliders. With sub-nano scale accuracy, repeatability, as well as throughput, the XE-PTR is the metrology tool of choice for Slider manufacturers to improve their overall production yield.

- Fully Automated Industrial In-line AFM for Slider Metrology
 - · Automatic data acquisition and slider metrology analysis
 - Allowable sample type: rowbars and sliders
 - Automatic tip exchange (optional)
 - · Automatic tilting stage (optional)
 - Artifact-Free Metrology by Crosstalk Elimination
 - Unique decoupled XY scanning system provides a flat scanning stage
 - Flat and linear XY scan removes artifacts from background curvature
 - Accurate height and angle measurements with PTR Gauge Repeatability of less than 0.1 nm (1 sigma)
 - Superior tool to tool matching.
- 3 True Non-Contact Mode™ Maintains a Sharp Tip for High-resolution Imaging
 - Less tip wear for prolonged high-quality and high-resolution imaging
 - Minimized sample damage or modification
 - Immunity from parameter-dependent results observed in tapping imaging
- 4) High-Throughput Feature Measurement by Programmable Data Density (PDD)
 - Faster imaging of the region of interest by variable pixel density
 - Automatically detects and acquires high resolution image of small region of interest
 - Obtains PTR, writer pole, and other features, All In One image scan
- Nanotechnology Solutions Partner
 - Trusted partnership with customers to meet the fast changing requirements
 - · Application specific solutions that maximize throughput
 - Modular software and hardware platform enable rapid response



PROBLEMS

Process engineers need a tool that provides accurate and automatic Pole Tip Recession (PTR) measurements for HDD sliders. Unfortunately, PTR measurements typically require multiple AFM scans - a macroscale reference scan along with higher-resolution scans of smaller regions of interest. This multi-scan process takes time and limits throughput.

PARK SYSTEMS SOLUTION

Our Programmable Data Density feature enables faster imaging by automatically adjusting the scanning pixel density to reflect the relative size of the feature being scanned. As a result, users generate images with highly detailed regions of interest within larger macrostructures, all in one scan. In addition, our crosstalk eliminated (XE) scan system and True Non-Contact ModeTM allow for truly flat scans while simultaneously prolonging high resolution scans and tip life.

BENEFIT

The XE-PTR provides Automatic Pole Tip Recession measurements for PMR sliders with nanoscale accuracy, repeatability, and high throughput, thus improving the overall yield. The XE-PTR is the perfect solution for slider manufacturers who, until now, had very limited choices for industrial grade in-line inspection tools for HDD slider metrology.




APPLICATION •

Pole Tip Recession Air bearing Surface (ABS)

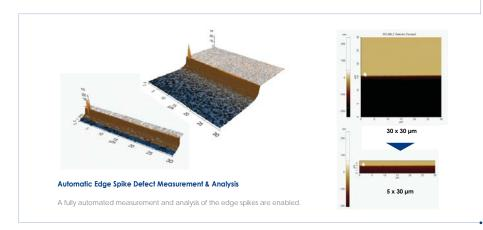
Automatic PTR Measurement & Analysis

Pole Tip Recession measurements are fully automated with the XE-PTR, providing a high throughput capability, for both at the carrier row bar level and at the slider level.

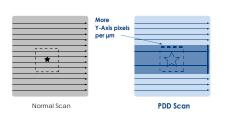


Automatic IBE Wall Angle Measurement & Analysis

A fully automated measurement and analysis of the IBE wall angle application is enabled.



FEATURES •



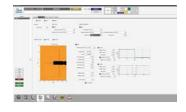
Fully Automated Programmable Data Density

Programmable Data Density (PDD) automatically detects and acquires high resolution image of small region of interest where more pixels for both X and Y-axis are assigned. With PDD, users can perform the measurements of pole tip recession, writer pole, and other features in one image scan.

Fully Automated Pattern Recognition

Utilizing a powerful combination of high resolution digital CCD camera and pattern recognition software, a fully automated pattern recognition and alignment is made possible for user applications.





Automatic Measurement Control

Automated software makes the XE-PTR operation effortless. Measurement recipes provide multi-site analysis with optimized settings for cantilever tuning, scan rate, gain, and set point parameters.

Industry's Lowest Noise Floor

To detect the smallest sample features and image the flattest surfaces, Park Systems has engineered instruments which hold the industry's lowest noise floor specification of < 0.5Å. Noise floor data is determined using a "zero scan". With the cantillever in contact with the sample surface, the system noise is measured at a single point under the following conditions:

- 0 nm x 0 nm scan, staying in one point
- 0.5 gain, in contact mode
- 256 x 256 pixels



Typically 0.3 Å rms or lower





04 | 05 **XE-PTR**

Nanotechnology Solutions Partner

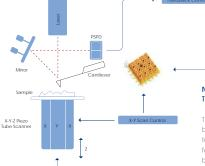
CROSSTALK ELIMINATION (XE) •

Challenges of Accurate AFM Measurement

leaves residual how

Artifact Free Imaging: Flat XY Scan Without Scanner Bowing

The conventional AFM uses a piezoelectric tube for the x-y-z scanner, where x-y motion relies on the bending of the tube. The bending motion, however, introduces background curvature and therefore causes z position errors. Conventional systems regularly use software flattening to hide the background curvature; this can be an impossible task since the amount of curvature depends not only on scan size and scan speed, but also on x-y offset, z position, etc. Therefore, even after software flattening, a flat surface does not 'look' flat as shown in the figure.



Non-destructive Scan: Tip and Sample Preservation by Non-Contact AFM

The tube scanner is a slow actuator with highly limited Z-scan bandwidth of only 500 Hz or so. Therefore, the Z-servo response is too slow to implement Non-Contact Mode, a critical requirement for preservation of sharp tips and non-destructive imaging of soft biological samples.

XE Technology: Park Systems' Answer to Accurate AFM Measurement

Challenges of accurate AFM measurement calls for a completely new approach in the design of an AFM. Park Systems developed the Crosstalk Eliminated (XE) AFM based on decoupled flexure scanners where the XY scanner only moves the sample and the Z Scanner drives the probe. The XE-AFM fundamentally removes the scanner bowing, hence attaining flat XY scan, and dramatically improves the Z-servo response, resulting in superb tip preservation by True Non-Contact Mode^M.

06 | 07 **XE-PTR**



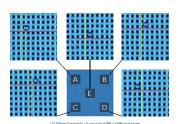
Mechanical Design	Features	Advantages
Decoupled XY and Z Scanners	XY scanner only moves the sample and the Z scanner drives the probe	Flat XY Scan Without Scanner Bow
2D XY Flexure Scanner	Minimal Z Runout (Out-of-plane Motion)	Highly Linear and Orthogonal XY Scan
High Force Z Scanner	Large Z Servo Bandwidth	Enabling True Non-Contact Mode™
Super Luminescent Diode (SLD)	Low Optical Coherence	Eliminates Optical Interference

ACCURATE AFM RESULTS BY CROSSTALK ELIMINATION (XE) •

Artifact Free Imaging

- Low residual bow
- Results less dependent on scan location
- No need for software processing (raw data)
- Accurate height measurements and sample imaging





Flat XY Scan Without Scanner Bowing

The Crosstalk Elimination (XE) fundamentally removes the scanner bowing, hence attaining flat XY scan with out-of-plane motion less than 1 nm regardless of scan locations, scan rates, and scan sizes. It shows no background curvature even on scans of the flattest samples such as that of an optical flat as shown in the figure, also with various scan offsets. Thus, the XE-AFM enables very accurate height measurement and precision nanometrology for the most challenging problems in research and industry.

Highly Linear and Orthogonal XY Scan

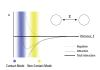
The flexure XY scanner decouples the X and Y scan motion so that the coupling between X and Y movement is minimized regardless of scan locations, scan rates, and scan sizes. Position sensors provide linear feedback control for the high accuracy and high precision measurements.

Non-destructive Scar

- Less tip wear for prolonged high-resolution imaging
 Minimized sample damage or modification
- ✓ Immunity from parameter-dependent results
- Imaging of soft sample surface

True Non-Contact Mode™ is Now a Reality

True Non-Contact Mode™, one of the distinctive advantages only realized by Park Systems' Crosstalk Eliminated (XE) AFM, is a powerful method that enables AFM users to image and measure samples.








In True Non-Contact Mode™, the tip-sample distance is successfully maintained at a few nanometers in the net attractive regime of inter-atomic force. The small amplitude of tip oscillation minimizes the tip-sample interaction, resulting in superb tip preservation and negligible sample modification.

Longer Tip Life and Less Sample Damage

The sharp end of an AFM tip is so brittle that once it touches a sample, it becomes instantly blunt and limits the resolution of an AFM and reduces the quality of the image.



For softer samples, the tip will damage the sample and also result in inaccuracies of sample height measurements. Consequently, preserving tip integrity enables consistent high resolution and accurate data. True Non-Contact ModeTM of the XE-AFM superbly preserves the tip, resulting in much longer tip life and less sample damage. The figure, displayed in 1:1 aspect ratio, shows the unprocessed raw data image of a shallow trench isolation sample imaged by the XE-AFM, whose depth is also confirmed by scanning electron microscope (SEM). The same tip used in the imaging of the sample shows no tip wear even after taking 20 images.





© 2011 Park Systems Corp. All rights reserved.

Data Storage

HDD-Optimize™

The HDD-Optimize™ is the state-of the-art product solution program for the hard disk drive (HDD) industry who, until now, had very limited choices for industrial grade in-line inspection tools. Under the systematic approach of the program, Park Systems ensures rapid alignment and performance of its automated AFM solutions with the specific requirements of its HDD customers, matching the highest resolution AFM in the world with the lowest gauge sigma value for repeatability and reproducibility.

Technology leaders in the hard disk drive (HDD) industry have chosen Park Systems as their AFM solutions partner to enable next-generation hard drive design and manufacturing.



Accuracy Like Never Before

Shrinking form factors are driving the need to design at the nanoscale level in the hard disk drive, Traditional metrology tools have lacked the accuracy needed for nanoscale design and manufacturing. Park Systems has met this challenge in industrial metrology with enabling breakthroughs.

- Crosstalk Elimination (XE) enables artifact-free and non-destructive imaging
- New 3D AFM enables high resolution imaging of sidewall or undercut features

Throughput Like Never Before

AFMs that have enabled nanoscale design have traditionally not been fast enough for use in production quality control. All that has changed with Park Systems revolutionary gains in throughput enabling AFMs for use in automatic in-line manufacturing.

These include 500-800% gain in throughput for defect review of media and substrates, where automated defect identification with row data and partnership process enables successful defect analysis, and programmable data density for high-throughput feature measurement, where we enable much faster measurement of the tiny writer pole on individual HDD sliders by selectively focusing on critical areas with high-resolution imaging.

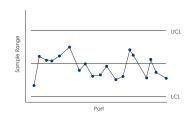
Cost-Effectiveness Like Never Before

Accuracy and throughput in nanometrology must be delivered in a cost-effective solution to move successfully from research to inline manufacturing. Park Systems have met this cost challenge with industrial AFM solutions that address the need for complete automation, faster imaging, and longer tip life.

We cut costs by replacing spatially limited optical profilers with high resolution imaging and fully automated AFM, and by replacing slower and expensive SEM with efficient, automatic, and affordable 3D AFM for industrial in-line manufacturing.

Also, we significantly lower the cost of ownership with at least 200% longer AFM tip life. The tapping forces of conventional AFMs cause faster tip wear, but our True Non-Contact ModeTM AFMs maintain tip quality resulting in the lower total cost of ownership.

PARK SYSTEMS RELIABILITY •

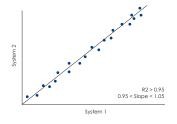


Gage Repeatability and Reproducibility

Due to the ever-decreasing size of components, manufacturers now require the highest level of quality control. Park Systems can provide 1 gage σ of less than 1 Angstrom.

Correlation

Thanks to its revolutionary platform designed for industrial metrology, the XE-AFM will correlate with any existing Park industrial AFMs that have been previously used for manufacturing, inspection, analysis, or research.

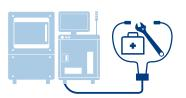


System Uptime

Our engineers and scientists adopted the most rigorous industry standard of product development to ensure the highest level of system reliability. The XE-PTR can be seamlessly incorporated as either an inline or offline inspection tool with minimal maintenance requirements

Service & Maintenance

Park Systems is committed to the highest level of service and support, and every effort is made to understand our industrial customers' needs. We place the utmost importance on meeting promised delivery dates, guaranteed quality, and faithful after-sales service.







Software & User Interface



XEA - Industrial Automation & Analysis

XEA is a system software for automation that carries out the AFM measurement of a sample following the preset procedure written in a recipe file. User-friendly XEA architecture provides flexibility to operator to perform various system-wide functions.

- Supports auto, semi-auto, and manual mode
- Editable measurement method for each automated procedure
- · Live monitoring of the measurement process
- Automatic analysis of acquired measurement data



XEP - Data Acquisition

All the user controls on AFM measurements are operated through XEP, the data acquisition program. The user-oriented interface provides easy operation of AFM.

- Simultaneous data acquisition of up to 16 images
- Maximum 4096 × 4096 image size
- Dedicated Force-distance and
- Cantilever spring constant calibration
- I-V spectroscopy with batch processing Script-level control through external program (LabVIEW, C++)



XEI - Image Processing and Analysis

XEI is the AFM image processing and analysis program. The powerful processing algorithms make the analysis easy and streamlined. With its most advanced and versatile imaging features, XE users can obtain essential and critical information from their experiment.

- Image analysis of line profile, region, 3D rendering
- Spectroscopy data analysis module (F-d, I-V)
 Multiple image comparison
- Directly copy/paste to presentation program
 Image overlay of two different images

Options

Customized Sample Fixture

Park Systems can prepare customized sample fixtures to support customers' specific samples, row bars or individual sliders. The customized sample fixture guarantees a superior connection between the measuring sample and the XE-PTR.





Automatic Tip Exchange (ATX)

Automatic Tip Exchange performs fully automated tip exchanges in order to seamlessly continue automated measurement routines. It automatically calibrates cantilever location and optimizes measurement settings based on measurements of a reference pattern. Our novel magnetic approach to the tip exchange yields a 99% success rate, higher than the traditional vacuum techniques.

Non-damaging Customized HGA Fixture

HGA fixture can be custom built to firmly fit a specific HGA design provided by the customer, providing the most stable fixture in the industry. The non-damaging fixture allows users to easily load and unload the entire HGA, without causing any damage to the HGA. HGA then can be dismounted, and further tested. Up to 5 HGA samples of the same type can be mounted at the same time.



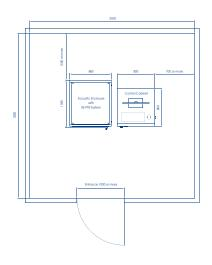


Ionization System

lonization system effectively removes electrostatic charges. It ionizes the charged objects and is very reliable since the system always generates and maintains an ideal balance of positive and negative ions without causing any contamination to the surrounding area. It also reduces the accidental electrostatic built-in charge that may occur during sample handling.

SPECIFICATIONS •

Footprint



System Specification

Motorized XY stage: travels up to 275 mm × 150 mm 0.5 µm resolution

Motorized Z stage: ~30 mm 7 travel distance

~0.08 µm resolution

<1 µm repeatability

Motorized Focus Stage:

11 mm Z travel distance for on-axis optics Sample Thickness Allowance: up to 20 mm Full scan range

Z run-out:

< 2 nm, repeatability < 1 nm

COGNEX Pattern Recognition:

pattern align resolution of 1/4 pixel

Scanner Performances

XY Scanner Range:

100 μm × 100 μm (high voltage mode) 10 um × 10 um (low voltage mode)

XY Scanner Resolution:

1.5 nm (high voltage mode)

<0.2 nm (low voltage mode)

Z Scanner Range:

12 µm (high voltage mode)

1.7 µm (low voltage mode) Z Scanner Resolution:

7 Scanner Noise Floor

< 0.05 nm

(w/ Active Vibration Isolation System)

AFM and XY Stage

Control Flectronics Controller Processing Unit: 600 MHz and 4800 MIPS

Signal ADC & DAC:

16-bit, 500 kHz bandwidth, internal lock-in

Compliances

SEMI Standard S2-0703 SEMI Standard S8-1103

· Vibration, Acoustic Noise, and ESD Performances

< 0.5 um/s

(10 Hz to 200 Hz w/ Active Vibration Isolation System) Acoustic Noise

>20 dB attenuation w/ Acoustic Enclosure

Operation and Maintenance

>10 samples/hr (parameter dependent) Cantilever Life:

>400 images w/ NCHR cantilevers (parameter dependent)

Dimension & Weight

System:

880(w) × 980(d) × 1460(h) 690 kg approx. (incl. XE-PTR system)

Control Cabinet: 800(w) × 800(d) × 1000(h)

160 kg approx. (incl. controllers)

System Floor Space:

1780(w) × 980(d)

Ceiling Height: 2000 or more

Operator Working Space:

2400(w) × 2450(d)

minimum (dimension unit: mm)

Facility Requirements

Room Temperature (Stand By):

10 °C ~ 40 °C Room

Temperature (Operating):

18 °C ~ 24 °C

Humidity:

30% to 60% (not condensing) Floor Vibration Level:

VC-E (3 um/sec)

Acoustic Noise:

Below 65 dB

Pneumatics:

Vacuum: -60 kPa

Supply Rating: 100/120 V/ 208~240 V

single phase, 15A (max)

Total Power Consumption:

2 kW (typical) Ground Resistance

Below 100 ohms





10 | 11 **_ XE-PTR**

© 2011 Park Systems Corp. All rights reserved Nanotechnology Solutions Partner